지도교수상담사업 안내 (학생용)





Counselling with Main Advisor Professor

1 Purpose

To Support students' university life, study, future plan & career and to help students set and achieve their goals by counselling with professors.

2 Necessity

A. For your Adaptation in University Life

- Needs for student-professor interaction are being emphasized
- Needs for appropriate abilities to cope with overall university life are being emphasized
- Needs for advices from trusted advisor professor are being emphasized

B. For the career/employment

- Worries about academic, career and employment problems are taking big portion.
- Students' career decision need a lot of time.
- Needs for professional guidance from the major are being emphasized.

3 The Plan for Regular Counselling

A. Subject Students: All enrolled undergraduates & specialized graduate school students

- * Excludes: Students on a leave of absence, exchange/visiting, students who delayed graduation
- B. Counselor: Professors
- C. Counselling Period
 - Fall semester 2021 : Sept. 1st ~ Dec. 29th
- * For efficient operation, it is recommended to run counselling weeks for 2 weeks after the mid-term exam.

D. Participation Number

- Participate once or more in a semester in designated counselling(지정 상담), elective counselling(선택상담)

E. Counselling Method

- 1:1 individual or group *5 or less students should participation when operated in group format

F. Type of Counselling

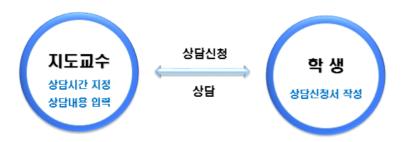
- Designated counselling(compulsory) : counselling with the designated professor in the same department.
- Elective counselling : select the professor in the same department and have a counselling

G. Disadvantage for **NOT** participating

- GRADE CONFIRMATION IS NOT ALLOWED: if a students does not patriciate in designated counselling, the student cannot confirm the grade during the grade edition period.
- ** BUT, when the grade is fixed, the student can confirm the grade and print out the certificate related

4 The flow of counselling with a main advisor professor

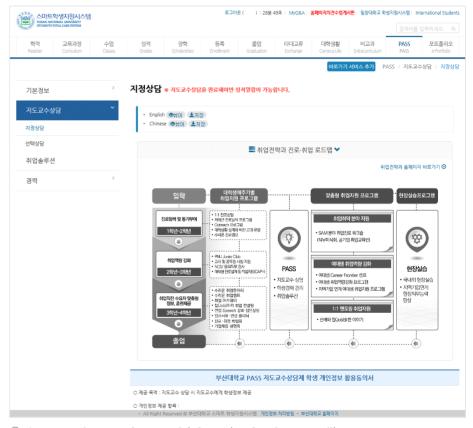
Check your advisor professor ⇔ check the available time⇔ fill in the application form & register⇔ apply for the counselling



5 Designated Counselling(Compulsory) - 지정상담(필수)

☐ Apply for designated counselling(E-onestop)

- How to : E-onestop > PASS > 지도교수상담(Counselling with advisor professor) > 지정상담(Designated counselling)

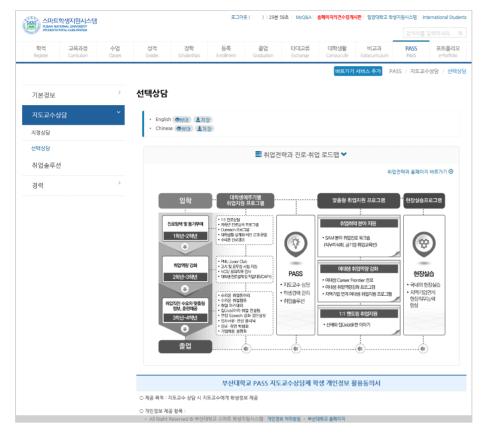


- ① Agree on the use of personal information for the counselling
- 2 Fill in & save the application form
- 3 Check your advisor professor, counselling time/location, and the memo
- ④ Print out the application form & click the application(상담신청) button and visit your advisor professor
 - * Before applying for the counselling, contact the advisor professor and make an appointment.

6 Elective Counselling - 선택상담

☐ Elective Counselling(E-onestop)

- How to : E-onestop > PASS > 지도교수상담(Counselling with advisor professor) > 선택상담(Elective Counselling)



- ① Agree on the use of personal information for the counselling
- 2 Select the advisor professor
- ③ Fill in the application form and save
- ④ Print out the application form & click the application(상담신청) button and visit your advisor professor.
 - * Before applying the counselling, contact the advisor professor and make an appointment.